# Long Wittenham

## **NEIGHBOURHOOD PLAN SURVEY REPORT**

July 2015



Oxfordshire Rural Community Council Jericho Farm, Worton, Witney, Oxfordshire, OX29 4SZ 01865 883488, <u>orcc@oxonrcc.org.uk</u>

## **CONTENTS**

Introduction and Rationale	2
Distribution and Response	2
Summary of Findings	3
<u>Part 1</u> Your Household	5
<u>Part 2</u> A New Community Hub	8
<u>Part 3</u> Your Opinions on Housing Development	9
<u>Part 4</u> Living and Working in Long Wittenham	10
<u>Part 5</u> Does Your Whole Household or Any Person/s in Your Household Need a New Home in Long Wittenham	17
<u>Part 6</u> Do You Know of Anyone Living Elsewhere Who Wishes to Move to Long Wittenham?	21

Written comments from respondents are collated in the separate *Report* Appendix document.

## INTRODUCTION AND RATIONALE

Long Wittenham is currently preparing a Neighbourhood Plan.

As part of its evidence gathering process, the Long Wittenham Neighbourhood Plan Steering Group commissioned Oxfordshire Rural Community Council to conduct a community survey in May 2015. ORCC is a charity that works with and supports communities across Oxfordshire and has long-standing expertise in assisting communities with consultation strategies.

The survey gave all households in the village the opportunity to express an opinion on local facilities, services, and housing development, and to register a housing need, should they have one.

The survey had 6 parts:

- I- Your household
- II- A new Community Hub
- III- Your opinions on housing development
- IV- Living and working in Long Wittenham
- V- Does your whole household or any person/s in your household need a new home in Long Wittenham?
- VI- Do you know of anyone living elsewhere who wishes to move to Long Wittenham?

## **DISTRIBUTION AND RESPONSE**

- ORCC, liaising with Long Wittenham Neighbourhood Plan Steering Group (NPSG), prepared the survey content
- The NPSG distributed surveys to 353 households in May 2015
- 194 surveys were returned to ORCC in *Freepost* envelopes (or collected by the NPSG): a response rate of 55%
- ORCC analysed the returned surveys and prepared this report
- No information is known about the non-respondents, and no assumptions have been made about their housing opinions, needs, or requirements

## SUMMARY OF FINDINGS

The report gives a detailed breakdown of answers to all 42 survey questions. The following is a selection of findings.

#### PART 1

41 people have left Long Wittenham in the last 5 years
Employment- 47%
Further education- 21%
Lack of suitable housing- 16%

#### PART 2

72% agree with building a Community Hub on	74% agree with building a Community Hub on
Site 1	site 2 (if site 1 is unavailable)

## PART 3

53% agree with building 30-40 new homes to finance the new Community Hub	Top 3 type of homes that Long Wittenham needs:
	<ul> <li>Smaller/ starter homes (1-2 beds)- 71%</li> <li>Family homes (3-4 beds)- 51%</li> <li>Affordable housing- 48%</li> </ul>

#### PART 4

49% stated that parking is 'never a problem' for them or their visitors	96% support efforts to lobby for a new road- bridge
71% support the removal of all traffic calming	88% support creating a new cycle/ footpath between Long Wittenham and Clifton Hampden
63% would not use a rush-hour bus service to Didcot	<ul> <li>Top 3 bus services that should be improved:</li> <li>Oxford- 52%</li> <li>Didcot- 44%</li> <li>Abingdon- 17%</li> </ul>
Top 3 things that people like about living in Long Wittenham:	Top 3 things that would improve quality of life in Long Wittenham:
Quiet and peace- 42%	Shop and Post Office- 32%
3 Oxfordshire Rural Community Council	

Long Wittenham Neighbourhood Plan Survey Report (July 2015)

- Friendly- 30%
- Neighbourliness/ community spirit- 28%
- Less traffic- 21%
- Better public transport- 17%

## PART 5

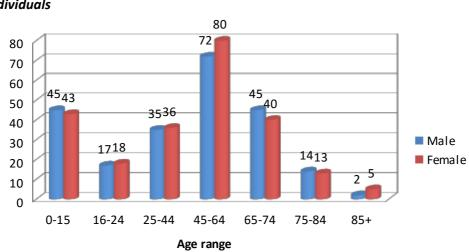
26 households intend to move to a new home in Long Wittenham in the next 5 years	<ul> <li>Top 3 reasons for needing a new home in Long Wittenham:</li> <li>Want to start a first home- 42%</li> <li>Need a smaller home- 21%</li> <li>To be near family- 17%</li> </ul>
21 households wish to move to another home in Long Wittenham in the next 5 years but CANNOT PART 6	<ul> <li>Top three reasons preventing a household from moving within Long Wittenham:</li> <li>Unable to afford a new home- 71%</li> <li>Lack of suitable housing- 37%</li> <li>Lack of social housing- 9%</li> </ul>
56 households currently living outside Long Wittenham wish to move to the parish in the next 5 years	Top 3 reasons for wishing a new home in Long Wittenham: • To be near family- 46% • Want to start first home- 35% • To give or receive family support- 31%

## **Part One- Your Household**

## RESULTS

188 respondents – 465 total

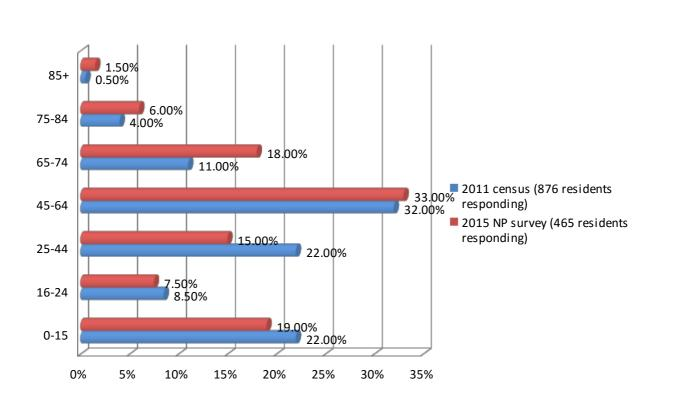
1. How many people of each gender and age live in your household?



individuals

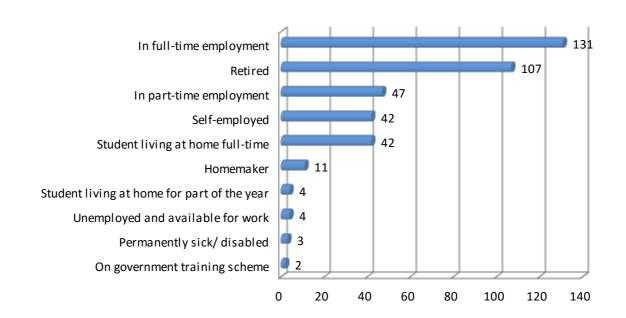


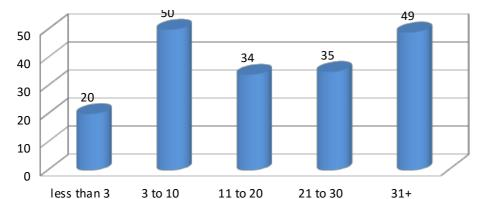
Oxfordshire Rural Community Council Long Wittenham Neighbourhood Plan Survey Report (July 2015)



2. How many people in your household are...? individuals 186 respondents – 398 total

Oxfordshire Rural Community Council Long Wittenham Neighbourhood Plan Survey Report (July 2015)



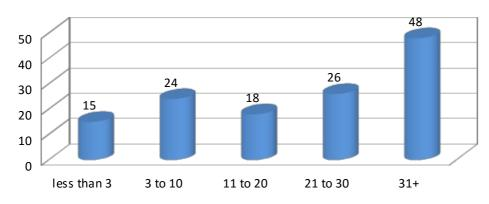


#### 3. How long have you lived in Long Wittenham?

7 Oxfordshire Rural Community CouncilLong Wittenham Neighbourhood Plan Survey Report (July 2015)

Current

home – 188 respondents



#### In the parish – 131 respondents

Why did they leave?

#### 4. Have any members of your household left the parish in the last 5 years?

26 respondents reported in total that 41 people from their households had left the • parish in the last 5 years.

#### 43 total reasons

Employment Further education

Lack of suitable housing

Other

0

Couldn't afford rent or mortgage

4

Oxfordshire Rural Community Council Long Wittenham Neighbourhood Plan Survey Report (July 2015)

8

2

OTHER REASONS			
Marriage/ to live with partner	3	Lack of public transport	1
To set up own home	1		

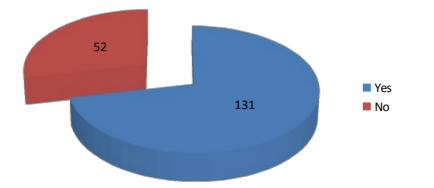
- 5. How many people have joined your household in the last 5 years?
  - **16 respondents- 24 new additions to household (**births, marriage, relatives moving in etc.)

## Part Two: A New Community Hub

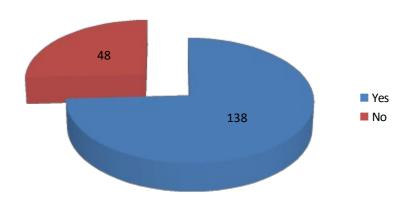
## RESULTS

6. Do you agree with building a Community Hub on Site 1?

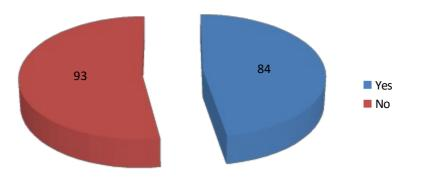
183 respondents



7. If Site 1 is not available for development, do you agree with building a Community Hub on Site 2? 186 respondents



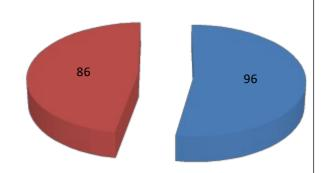
8. If Sites 1 and 2 are not available for development, do you agree with building a Community Hub on Site 3? 177 respondents



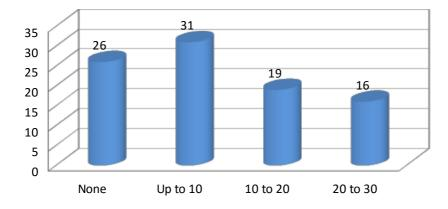
## Part Three: Your Opinions on Housing Development

## RESULTS

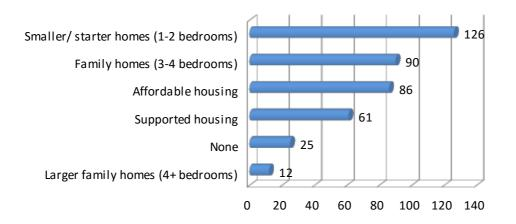
30-40 new homes may be required to finance the new Community Hub. Do you agree with the building of these homes?
 182 respondents

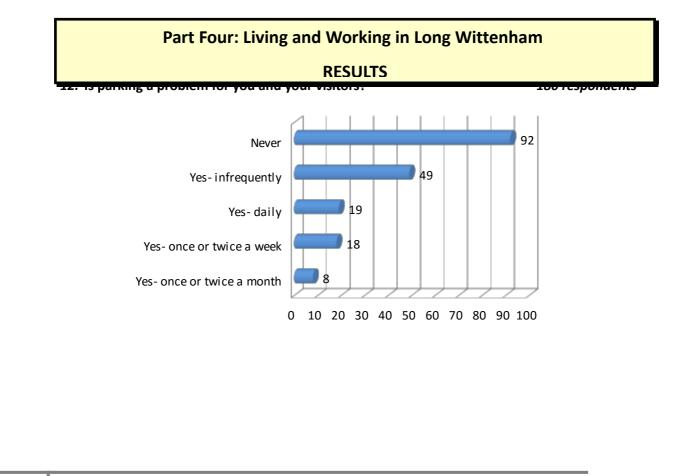


## 10. If you DO NOT AGREE with the building of 30-40 new homes, how many new homes would you support being built in Long Wittenham? 92 respondents



11. What type of accommodation do you think Long Wittenham needs? 178 respondents – 400 total choices

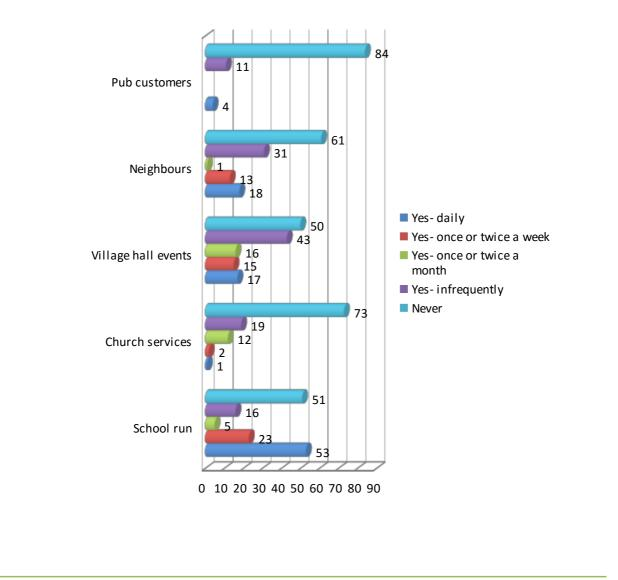




Oxfordshire Rural Community Council Long Wittenham Neighbourhood Plan Survey Report (July 2015)

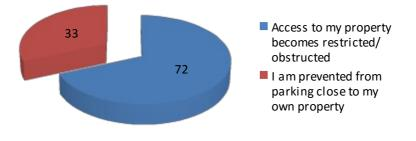
#### 13. Is other people's parking a problem for you?

176 respondents



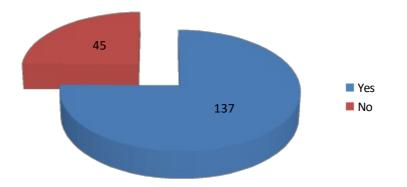
OTHER REASONS			
Pendon Museum open days	5	Fishermen/ walkers	2
Parking on pavements	1	Visitors	1

## 14. If you answered 'yes' to the question above, please tick if the following happens. 91 respondents- 105 choices given in total

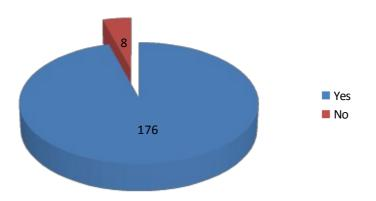


**15.** Do you support investigations into the creation of a village car park?



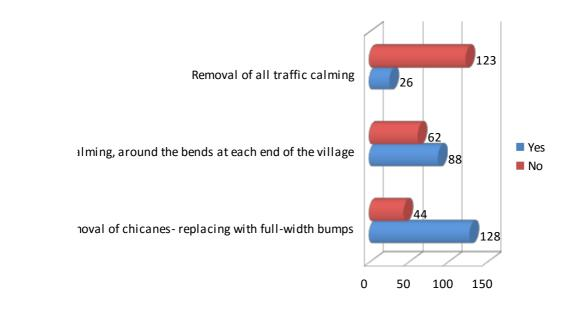


 16. Do you support efforts to lobby for the building of a new road-bridge to bypass the village (a new river crossing between Appleford and Long Wittenham is being discussed at county level)?
 184 respondents

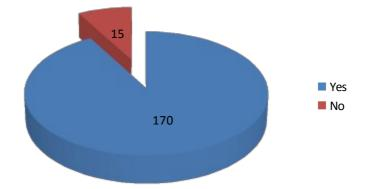


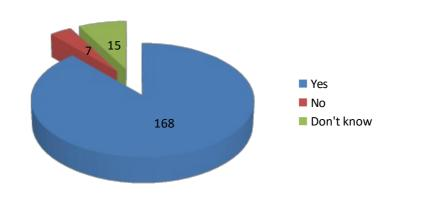
 17. There are several possible options to change or improve traffic calming in the villagewhich would you support?
 172 respondents



18. Do you support the creation of a link from Long Wittenham to the Thames Path by opening up a footpath over the weir?185 respondents

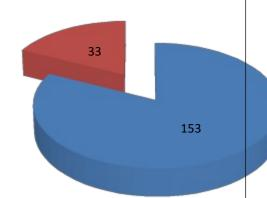


19. Do you support creating a new cycle path/ footpath between Long Wittenham and Clifton Hampden? 190 respondents



20. Would you use this cycle/ footpath?

186 respondents



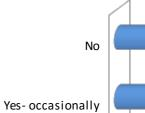
151 respondents

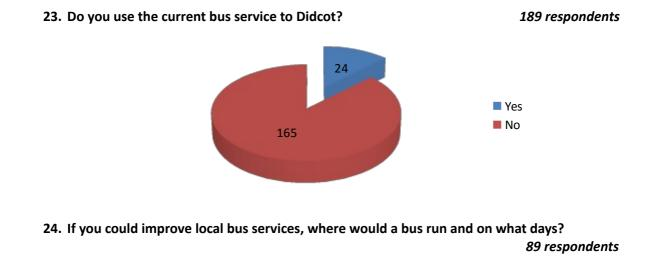
#### Weekly Monthly Daily

22. If there was a morning and an evening rush-hour bus service to Didcot, would you use it? 189 respondents

Oxfordshire Rural Community Council
 Long Wittenham Neighbourhood Plan Survey Report (July 2015)

21. If so, how often would you use this cycle/ footpath?





18 Oxfordshire Rural Community (	ouncil		
Long Wittenham Neighbourhoo	d Plan Survey Report	t (July 2015)	

		suggested	
Oxford	46	Degular / hourly	1:
Oxford	40	Regular/ hourly	5
		Morning	
		Mid-morning	3
		Twice daily	3
		Twice weekly	3
		Improved weekend service	3
		Evening	1
		Mid-afternoon	1
Didcot	39	Regular/ hourly	1
		Morning	8
		Early evening	4
		Late evening	3
		Mid-afternoon	2
		Daily	1
		Mid-morning	1
		Saturday evening	1
		Twice daily	1
			-
Abingdon	15	Regular/ hourly	6
		Morning	4
		Late-afternoon	2
		Twice daily	1
Wallingford	14	Regular/ hourly	4
		Weekdays	2
		Morning	2
		Late night	1
Newbury	2	Mid-morning	1
		Occassionally	1
Berinsfield	1	Regular/ hourly	1

67	Friendly	49	Neighbourliness/ community spirit	45
17	Proximity to towns and cities	15	Village/ social life	16
13	School	11	Walks	11
7	Community activities	7	Proximity to the river	5
3	Church	3	Near railway	3
2	Local amenities	1	History	1
1				
	17 13 7 3 2	<ul> <li>Proximity to towns and cities</li> <li>School</li> <li>Community activities</li> <li>Church</li> <li>Local amenities</li> </ul>	17Proximity to towns and cities1513School117Community activities73Church32Local amenities1	17Proximity to towns and cities15Village/ social life13School11Walks7Community activities7Proximity to the river3Church3Near railway2Local amenities1History amenities

Traffic (volume)	75	Lack of a shop/ Post Office	51	Poor public transport	25
Traffic (speed)	17	Parking	12	Traffic calming	8
Extent of coming local development	6	Flooding	6	Low-flying aircraft	4
Poor broadband	4	Lack of teenager activities	4	Poor footpaths/ cycle-paths	3
Poor community spirit	3	Not enough social activities	3	Potholes	2

## 26. What don't you like about living in Long Wittenham?

151 respondents

## 27. What would improve your quality of life in Long Wittenham?

141 respondents

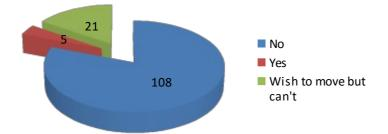
Shop/ Post Office	45	Less traffic	30	Better public transport	24
Road by-pass	12	Cycle path to Clifton Hampden	11	Better broadband	8
Cafe	8	New road- bridge	7	No chicanes	6
Solve parking problems	6	Central Community Hub	6	Better children's play area	5
Less aircraft noise	4	Better community	4	Footpath to Appleford and	3

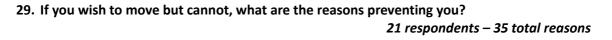
		spirit		Clifton Hampden	
Better community facilities	2	Surgery	2	More traffic calming	2
Sports hall/ facilities	2	Bigger/ improved village hall	2	Youth Club	1
Improved traffic calming	1	Facilities/ activities for teenagers	1	Facilities/ activities for young children	1
More tree and flower planting	1	Safer road crossing	1	Better road maintenance	1
Better social mix	1	Regular clearing of footpaths/ hedgerows	1	Tennis court	1

## Part Five: Does your whole household or any person/s in your household need a new home in Long Wittenham?

## RESULTS

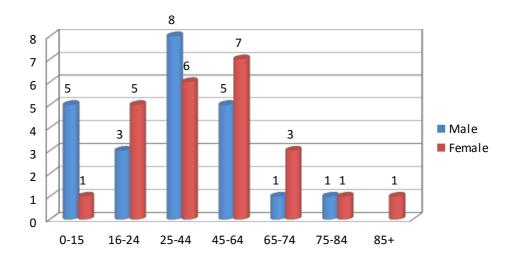
28. Is your household intending to move to another home in Long Wittenham in the next 5 years? 134 respondents



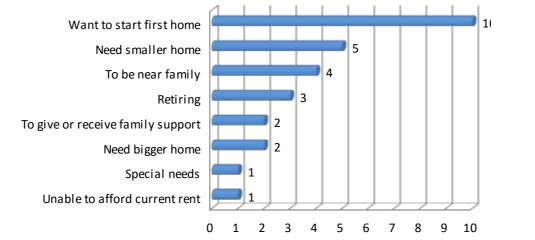


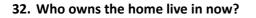


30. How many people of each age group would live in the new home (include carers if support needed to live independently)? 24 respondents – 47 individuals

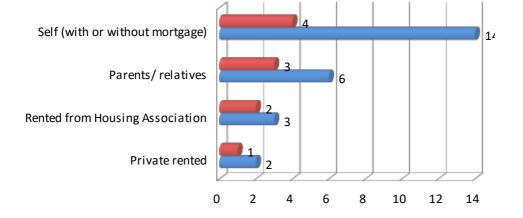


31. Why do you need a new home in Long Wittenham? 24 respondents – 28 total reasons



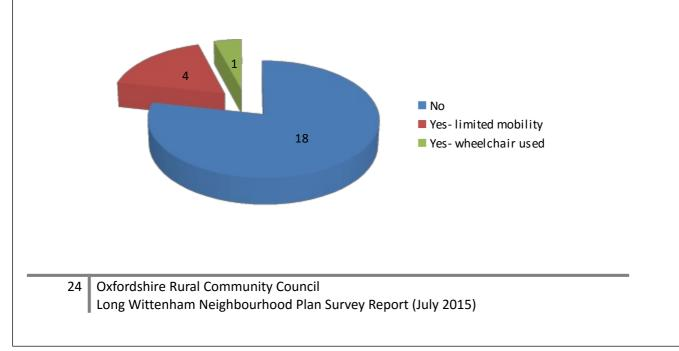


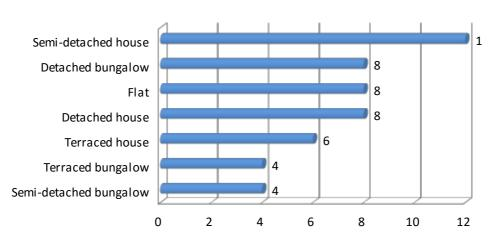
25 respondents



33. Does anything affect the type of home you need?

23 respondents



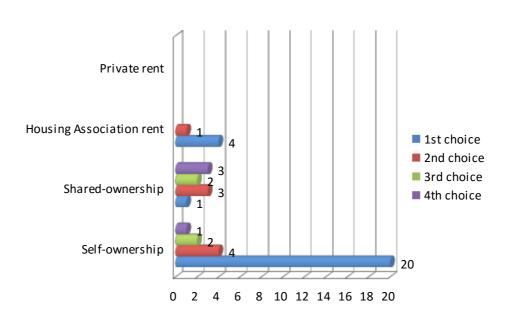


#### 34. What type of home do you need?

25 respondents – 50 total choices

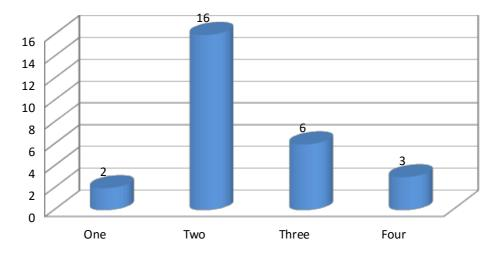
35. What kind of housing would you prefer?

23 respondents



36. How many bedrooms would your new home need?

18 respondents – 27 total choices

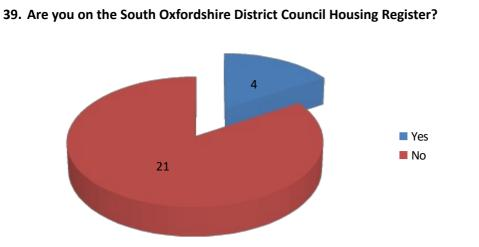


#### 37. Does anyone in your home have a supported housing need?

2 respondents – 3 total choices

- **1** respondent stated that they required *independent accommodation with care support*
- **1** respondent that they required *supported living for an adult with learning disabilities who wants to live independently in a home of their own* **AND** *independent accommodation with care support*



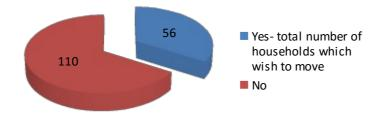


25 respondents

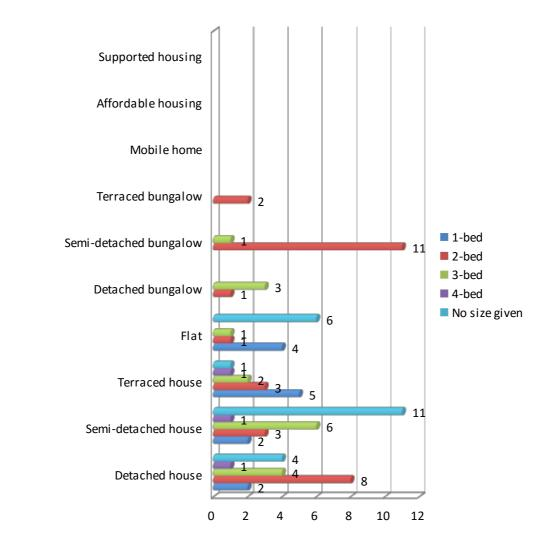
## Part Six: Do you know of anyone living elsewhere who wishes to move to Long Wittenham?

## RESULTS

40. Do you know of any households living outside Long Wittenham which wish to move to the parish in the next five years? 139 respondents



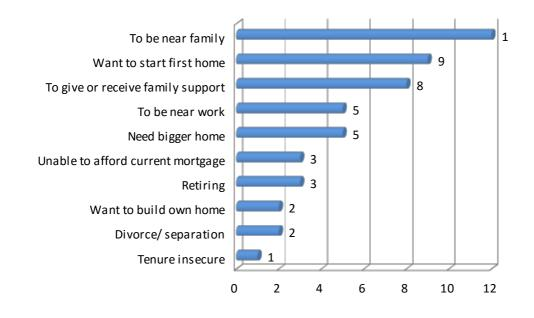
#### 41. What type of home would those households wishing to move to Long Wittenham require?



9 Oxfordshire Rural Community Council
 Long Wittenham Neighbourhood Plan Survey Report (July 2015)

#### 42. Why do they wish to move to Long Wittenham?

#### 26 respondents – 50 total reasons



Oxfordshire Rural Community Council
 Long Wittenham Neighbourhood Plan Survey Report (July 2015)

Oxfordshire Rural Community Council Registered office: Jericho Farm, Worton, Witney, OX29 4SZ T: 01865 883488. F: 01865 883191. W: <u>www.oxonrcc.org.uk</u> Registered in England as a Company limited by guarantee (no.2461552) and as a charity (no.900560)